

The review on: Polycystic Ovary Syndrome (PCOS)

Aniket E Indrale*, Pradnya D Jadhav, Vaibhav V Kakade Department of Pharmacology, HSBPVT College Pharmacy, Ahmednagar

Submitted: 22-11-2021	Revised: 04-12-2021	Accepted: 06-12-2021

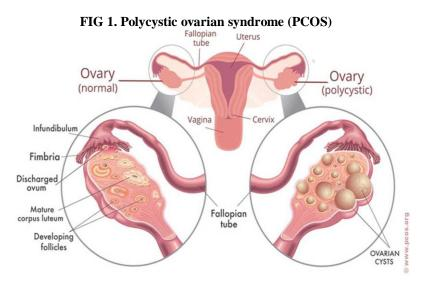
ABSTRACT:

Polycystic ovary syndrome (PCOS) is caused by hormonal disturbance, endocrine disorders. The cause of PCOS isn't well understood but may involve combination of genetic & environmental factors. It affects female of age group between 18 to 44. The aim behind this review, to spread awareness about PCOS & their risk factors. According to WHO 116 million women are affected by PCOS worldwide. The predisposing risk factors including, neuroendocrine, lifestyle or environment, obesity that contributes to the development of PCOS. The pathophysiological aspect of PCOS mainly focuses on hormonal dysfunction, insulin resistance & hyperandrogenism. This review highlights a brief overview of risk, types & pathophysiological treatment with drugs acting on ovulation infertility plus clinical symptoms of PCOS.

KEY WORDS: Polycystic ovary syndrome (PCOS), Hormonal disbalance, Hyperandrogenism, infertility, obesity.

I. INTRODUCTION:

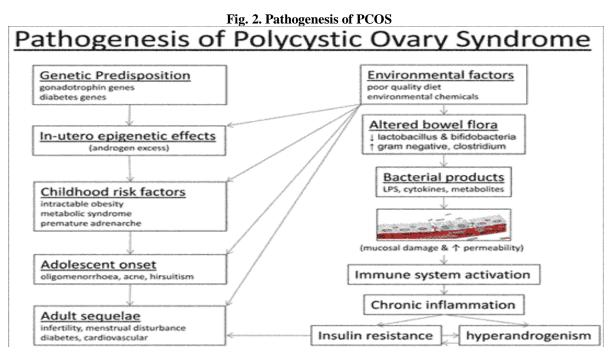
Polycystic ovary syndrome (PCOS) makes complication among female one in every 6-7 women affected by PCOS facing serious complication regarding infertility & irregularity in menstrual cycle. Some of known causes of PCOS are stress & obesity. The normal functioning plays important role in the ovary functioning & menstrual cycle that maintains fertility and this disturbance of hormonal level leads to the formation of a cyst inside the sac of ovary. Globally it affects 5 - 15% females. In many cases androgen which is male hormone, seen in females affected with PCOS, as a result facial hair are seen as a symptoms.



Pathogenesis:

The pathogenesis of PCOS is not clearly known, But there are some potential etiologies for the PCOS. In the development of both genetics and lifestyle factors contribute. Contributers like abnormal gonadotropin secretion, insuline resistence, ovarian factors etc.





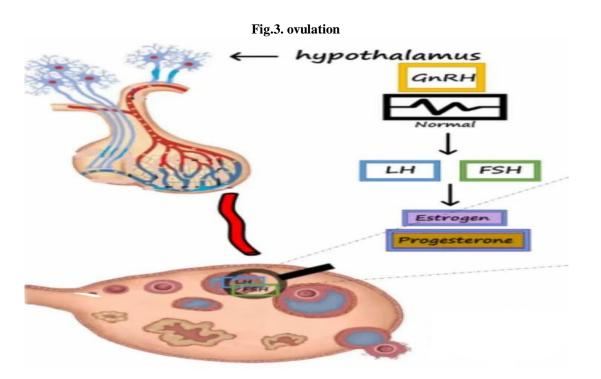
Pathophysiology:

PCOS occurs when follicles do not ovulate. It caused by abnormal functioning of GnRH (gonadotropin releasing hormone). GnRH released by hypothalamus. In normal pulsatile fashion (Pulsatile drug delivery system is rapid & transient release of certain amount of drug molecules within short time period immediately after a predetermined off release period) & then travel the bloodto the cells of the anterior pituitary to cause release luteinizing hormone or LH follich stimulating hormon or FSH. LH &FSH then travel in the blood to the ovary to act on the thecal cell and granulosa cells of the follical causing them to work together to produce mainly estrogen before ovulation. During the follicular phase and mostly progesterone after ovulation during the lactal phase.

In PCOS follicles do not ovulate. In this ovulation progestron has major role. This

progesterone has a negative feedback effect on GnRH to reduce its frequency in normal range, which in turn keep LH and FSH at the correct ratio. PCOS occurs due to increase in the normal pulsatile GnRH release from the hypothalamus, & increase in GnRH pulse frequency seen in PCOS occurs due to the lack of high progesterone during lactal phase. If the follicles does not ovulate during the lactal phase a corpus lutearpus lutear is not created and without corpus luteam there is no surge in progesterone. As a result the level of LH is more over FSH. FSH is needed to help a follicle nature to the point it can ovulate with PCOS LH is relatively higher & FSH is lower FSH results in folicles not mature enough to functional graphine follicles that can ovulate. The follicles that don't ovulate are the cyst that form on the ovary with PCOS.

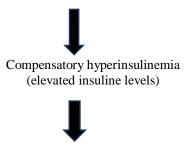




In pcos androgen level is also high it stimulates visceral adipose tissue (VAT) that generae free fatty acid which contribute in insuline rsistence.

Fig.4. Pathophysiology of PCOS

Insuline resistence



Increased androgen production (inhibits follicle development and prevents ovulation)



Polycystic ovary syndrome (development of multiple small follicles that do not ovulate)

Types of PCOS: There are 4 types of PCOS & ech require different types of treatment	Inflammatory PCOSPost pills PCOS
Insuline resistence PCOS	Insuline resistence PCOS: it occurs in 70%
Adrenal PCOS	cases of PCOS. This conditione is called due to the



insulinoma means cell become numb to the effect of insuline. The symptoms of this conditions are weight gain, sugar cravings and fatigue. Regular exercise and movemnt can help to treat this condition. For the managing insuline level avoid high sugar food, appropriate balance diet, reduce stress and sleep well can helpful.

Adrenal PCOS: It accounts around 10% of PCOS cases this mainly occurs in masive stressful periods. This type of PCOS marked indicators of high levels cortisol and DHEA(another type of androgen from adrenal gland). Managed stress, get enough sleep each night, avoid high intensity exercise, avoid caffine, can help to treat this type of PCOS.

Inflammatory PCOS: this type of PCOS mainly causes due to chronic inflammation which causes ovaries to make excess testosterone, that's result intoissues with ovulation and physical sumptoms. Headche, joint pain, skin issues, IBS symptoms of this type which occur due to inflammation.

Post pills PCOS: this type of PVCOS seens in women after stop taking oral contraceptive pills. Symptoms like excess hair growth, acne, irregular periods. Low stress, good sleep, nutrients can help to treat this condition.

Diagnostic criteria:There is no definite test available for PCOS. PCOS is the difficult to diagnostic. It inlcludes changing criteria & varying symptoms over time. Not all women with PCOS have polysystic ovaries (PCO), nor do all women with ovarian cysts have PCOS. A pelvic ultrasound is major diagnostic tool.

Here are some diagnotic criteria for PCOS:

NIH Criteria (1990):

- Menstrual irregularity due to anovulation or oligo ovulation
- Evidence of clinical or biochemicalhyperandrogenism
- Hirsutism, acne, male pattern baldness
- High serum androgen levels
- Exclusion of other causes (CAH, tumors, hyperolactinemia)

Rotterdam criteria 2003 (2 out of 3)

- Menstrual irregularity due to anovulation oligoovulation
- Evidence of clinical or biochemical hyperandrogenism
- Polcystic ovaries by US

- 12 or more follicles measuring 2-9 mm in diameter
- Incresed ovarian volume (>10 cm³)
- Exclusion of other causes (CAH, tumors, hyperolactinemia)

Androgen excess society (2006):

- Hirsustism or hyperandrogenaemia
- Oligo-anovulation or polycystic ovaries
- Exclusion of androgen excess or related disorder

Other diagnostic criteria:

- Irregular menstrual cycle
- Clinical hyperandrogenism
- Biochemical hyperandrogenism
- Ultrasound and polycystic ovarian morphology
- Ethnic variation
- Anti-mullerian hormone(AMH)

Treatment of PCOS:

Treatment for PCOS generally starts with life changes like weight loss, diet & exercise. Advantage of losing 5 to 10 of your body weight

- Improve cholesterol situations
- Lower insulin
- Reduce heart complaint and diabetes threat
- Common medical treatments

To regulate the menstrual cycle and treat PCOS symptoms like hair growth and acne Birth control and other drug are available

Birth control

- Taking progestin daily can
- Restore a normal hormone balance
- Regulate ovulation
- Relieve symptoms like redundant growth
- Cover against endometrial cancer
- Medicines used to treat PCOS

Metformin :

The metformin is used to ameliorate insulin resistance. and lowers insulin position. Metformin worked laterally by position with a drop in CYP17 cytrochrome exertion which involved in product of androgen & decreases the testosterone. Metformin also reduces inflammation and complication related to gestation, when combined with clamiphene rate is increased in PCOS case.

Symptoms of PCOS:

The most common PCOS symptoms are:

- Irregular periods
- Heavy bleeding
- Hair growth
- Weight gain



• Male pattern baldness

- Darkening of the skin
- Headches
- Excess androgen
- Pelvic pain
- Mood chanmges

Causes of PCOS:

The exact caused of redity nopt known but here are some some factors that might play a role.

- Heredity
- High levels of androgen
- High level of insuline
- Stressed and environmental factors
- 1. Heredity: Inthe heredity, the PCOS runs into family. Certain genes might be link to PCOS
- 2. High leved of androgens: androgens are called as male hormones. Women makes small amounts of androgens, while women with PCOS have more level of androgens. The ovaries produce abnormally high level of androgen. Androgen prevents ovaries from releasing an egg (ovulation) during menstrual cycle, resulting in hirsutism and acne.
- 3. High level of insuline: In PCOS insulin blood level become higher than normal. Women in PCOS have insolence resistance especially in those women who have obesity, irregular diet and those who have family history of diabetes (type2)
- 4. Stress and environmental factors: Poor quality diet and environmental chemicals lack of physical exercise can cause PCOS.

Complications:

- Cardiovascular problems
- Sleep apnea
- Type 2 diabetes
- Infertility
- Miscarriage
- Depression, anxiety
- Abnormal uterine bleeding

II. CONCLUSION:

PCOS is a complex condition. There is no specific treatment that directly cures the symptoms of PCOS but alternative use of certain medication can helpful for the treatment of PCOS. There are various factors that causes PCOS but central mechanism of PCOS is difficult to understand. PCOS have various complications in life which affect the healthy living. PCOS needs more reaserch to the understand pathophysiology. Lifestyle changes can also help to treat PCOS.

REFERENCES:

- [1]. H.D.A. Teede, L. MoranPolycystic ovary syndrome: a complex condition with psychological, reproductive and metabolic manifestations that impacts on health across the lifespan.
- [2]. M.D. Torie Comeaux Plowden M.P.H. Reproductive endocrinology and infertility Eunice Kennedy Shriver National Institute of Child Health and Human Development (2016) BMC Med, 8 (1) (2010).
- [3]. M.D. Ricardo Azziz M.P.H. Introduction: determinants of polycystic ovary syndrome Fertil Steril, 106 (July (1)) (2016).
- [4]. K. ranjith reddy, et al. POLYCYSTIC Ovary Syndrome: ROLE OF AROMATASE GENE VARIANTS IN SOUTH INDIAN WOMEN Int J Pharma Bio Sci, 6 (2) (2015).
- [5]. Mea Goodarzi Polycystic ovary syndrome: etiology, pathogenesis and diagnosis Nat Rev Endocrinol, 7 (4) (2011), pp. 219-231.
- [6]. Shidhaye SS, Lotlikar VM, Ghule AM, Phutane PK, Kadam VJ. Pulsatile Delivery Systems: An approach for chronotherapeutic diseases. Sys Rev Pharm. 2010;1:55–61.
- [7]. PCOSKB: a KnowledgeBase on genes, diseases, ontology terms and biochemical pathways associated with PolyCystic Ovary Syndrome Nucl Acids Res (2015).
- [8]. Polycystic ovary syndrome: etiology, pathogenesis and diagnosis Nat Rev Endocrinol, 7 (4) (2011), pp. 219-231.
- [9]. Polycystic ovary syndrome: Pathogenesis and treatment over the short and long term.
- [10]. Am. Denis ovarian enzyme activities in woman with polycystic ovary syndrome FertilOvarian enzyme activities in woman with polycystic ovary syndrome Fertil Steril, 86 (1) (2006), pp. 40-43.
- [11]. FSHR follicle stimulating hormone receptor [Homo sapiens (human)] [database on the Internet](2018).
- [12]. R. NuzhatShaikh, Srabani Mukherjee Genetic markers of polycystic ovary syndrome: emphasis on insulin resistanc Int J Med Genet [review article] (2014).
- [13]. FTO FTO Alpha-ketoglutarate dependent dioxygenase [Homo sapiens (human)] [database on the Internet].
- [14]. Geller, D.H., Pacaud, D., Gordon, C.M., Misra, M., 2011. of the Drug and



Therapeutics Committee of the Pediatric Endocrine Society (2011). Emerging therapies: the use of insulin sensitizers in the treatment of adolescents with polycystic ovary syndrome (PCOS). Int. Pediatr. Endocrinol. 9. doi:10.1186/1687-9856-2011-9.

- [15]. Velazquez E.M., Mendoza S., Hamer T., Sosa F., Glueck C.J. (1994) Metformin therapy in polycystic ovary syndrome reduces hyperinsulinemia, insulin resistance, hyperandrogenemia, and systolic blood pressure, while facilitating normal menses and pregnancy. Metabolism 43: 647–654.
- [16]. Lashen, H., 2010 Aug. Role of metformin in the management of polycystic ovary syndrome. Therapeutic Adv. Endocrinol Metabol. 1 (3), 117-128.
- [17]. Sivalingam, V.N., Myers, J., Nicholas, S., Balen, A.H., Crosbie, EJ., 2014 Nov 1.Metformin in reproductive health, pregnancy and gynaecological cancer: es tablished and emerging indications. Hum. Reprod. Update 20 (6), 853-868.
- [18]. Carmina E., Oberfield S. E., Lobo R. A. (2010). The diagnosis of polycystic ovary syndrome in adolescents. Am. J. Obstet. Gynecol. 203, 201.e201–e205.
- [19]. Cedars M. I. (2004). Polycystic ovary syndrome: what is it and how should we treat it? J. Pediatr. 144, 4–6.
- [20]. Lass N., Kleber M., Winkel K., Wunsch R., Reinehr T. (2011). Effect of lifestyle intervention on features of polycystic ovarian syndrome, metabolic syndrome, and intimamedia thickness in obese adolescent girls. J. Clin. Endocrinol. Metab. 96, 3533–3540.
- [21]. Legro R. S., Arslanian S. A., Ehrmann D. A., Hoeger K. M., Murad M. H., Pasquali R., et al. . (2013). Diagnosis and treatment of polycystic ovary syndrome: an Endocrine Society clinical practice guideline. J. Clin. Endocrinol. Metab. 98, 4565–4592.
- [22]. Legro R. S., Castracane V. D., Kauffman R. P. (2004). Detecting insulin resistance in polycystic ovary syndrome: purposes and pitfalls. Obstet. Gynecol. Surv. 59, 141–154.
- [23]. Moran L. J., Hutchison S. K., Meyer C., Zoungas S., Teede H. J. (2009). A comprehensive assessment of endothelial function in overweight women with and without polycystic ovary syndrome. Clin. Sci. 116, 761–770.

- [24]. Moran L. J., Hutchison S. K., Meyer C., Zoungas S., Teede H. J. (2009). A comprehensive assessment of endothelial function in overweight women with and without polycystic ovary syndrome. Clin. Sci. 116, 761–770.
- [25]. Revised 2003 consensus on diagnostic criteria and longterm health risks related to polycystic ovary syndrome (PCOS) Hum Reprod, 10 (1) (2003), pp. 41-47.
- [26]. Close C. Galletly, C. Aea A group program for obese infertile woman; weight loss and improved psychological health J Psychosom Obstet Gynaecol, 17 (1996), pp. 125-128.
- [27]. Close E.T. poehlman, et al. Effects of resistance training and endurance training on insulin sensitivity in nonobese young woman a control randomized trial J Clin Endocrinol Metab, 85 (2000), pp. 2463-2468.
- [28]. C.J.M. FauserB. Revised 2003 consensus on diagnostic criteria and longterm health risks related to polycystic ovary syndrome (PCOS) Fertil Steril, 81 (2004), pp. 19-25.